UNIT	COOLING TOWER			
MODEL #	AT 212-3M24	SCALE NTS		

EVAPCO, INC. Evapeo

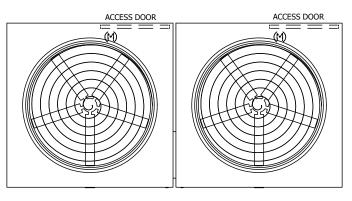
WG. #	T3122436-DRD-ST	REV.	-
ERIAL #		DATE	5/3/2024

## NOTES:

- 1. (M)- FAN MOTOR LOCATION
- 2. HÉAVIEST SECTION IS UPPER SECTION
- 3. MPT DENOTES MALE PIPE THREAD FPT DENOTES FEMALE PIPE THREAD BFW DENOTES BEVELED FOR WELDING GVD DENOTES GROOVED FLG DENOTES FLANGE
- 4. +UNIT WEIGHT DOES NOT INCLUDE ACCESSORIES (SEE ACCESSORY DRAWINGS)
- 5. MAKE-UP WATER PRESSURE 20 psi MIN [137 kPa], 50 psi MAX [344 kPa]
- 6. 3/4" [19MM] DIA. MOUNTING HOLES. REFER TO RECOMMENDED STEEL SUPPORT DRAWING
- 7. DIMENSIONS LISTED AS FOLLOWS: ENGLISH FT-IN [METRIC] [mm]

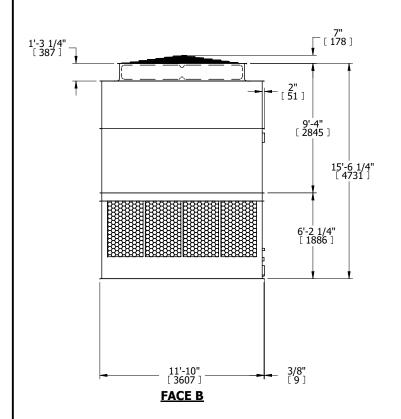
## **FACE C**

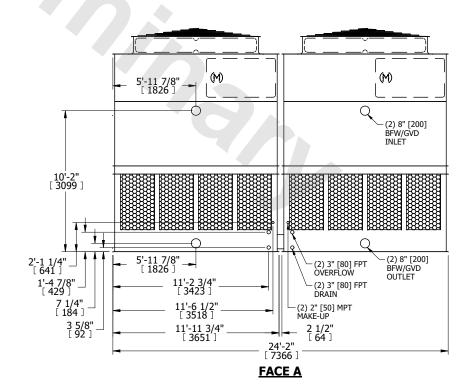
FACE B PLAN VIEW



**FACE D** 

**FACE A** 





SHIPPING WEIGHT 16560 lbs+ [7515] kg+ OPERATING WEIGHT 28980 lbs+ [13150] kg+ HEAVIEST SECTION WEIGHT 5740 lbs+ [2605] kg+ NO. OF SHIPPING SECTIONS 4 DRAWN BY: KDS