UNIT	COOLING TOWER	
MODEL #	AT 112-3L14	SCALE NTS

EVAPCO, INC.

eva	pco
	P

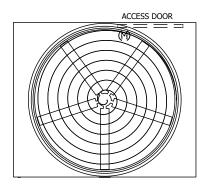
DWG. # T3121436-DRE-ST REV. SERIAL # DATE 4/30/2024

NOTES:

- 1. (M)- FAN MOTOR LOCATION
- 2. HEAVIEST SECTION IS UPPER SECTION
- 3. MPT DENOTES MALE PIPE THREAD
 FPT DENOTES FEMALE PIPE THREAD
 BFW DENOTES BEVELED FOR WELDING
 GVD DENOTES GROOVED
 FLG DENOTES FLANGE
- 4. +UNIT WEIGHT DOES NOT INCLUDE ACCESSORIES (SEE ACCESSORY DRAWINGS)
- 5. MAKE-UP WATER PRESSURE 20 psi MIN [137 kPa], 50 psi MAX [344 kPa]
- 6. 3/4" [19MM] DIA. MOUNTING HOLES. REFER TO RECOMMENDED STEEL SUPPORT DRAWING
- 7. DIMENSIONS LISTED AS FOLLOWS: ENGLISH FT-IN [METRIC] [mm]

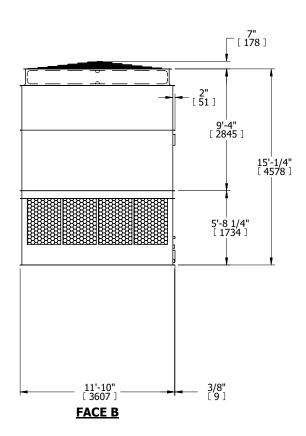
FACE C

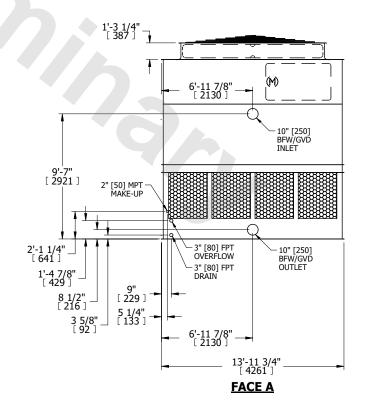
FACE B
PLAN VIEW



FACE D

FACE A





 SHIPPING WEIGHT
 9080 lbs+ [4120] kg+
 OPERATING WEIGHT
 16410 lbs+ [7445] kg+
 HEAVIEST SECTION WEIGHT
 6210 lbs+ [2820] kg+
 NO. OF SHIPPING SECTIONS
 2
 DRAWN BY: KDS