| UNIT | COOLING TOWER | | | |
|---------|---------------|-----------|--|--|
| MODEL # | AT 112-3K18 | SCALE NTS | | |



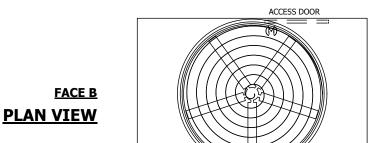


| OWG. # | T3121836-DRD-ST | REV. | - |
|---------|-----------------|------|----------|
| ERIAL # | | DATE | 5/8/2024 |

NOTES:

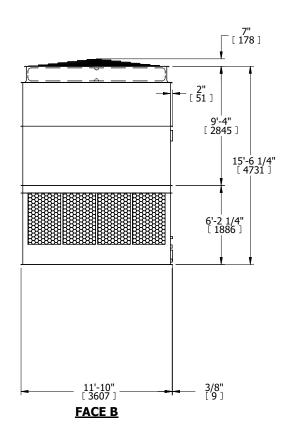
- 1. (M)- FAN MOTOR LOCATION
- 2. HÉAVIEST SECTION IS UPPER SECTION
- 3. MPT DENOTES MALE PIPE THREAD FPT DENOTES FEMALE PIPE THREAD BFW DENOTES BEVELED FOR WELDING **GVD DENOTES GROOVED** FLG DENOTES FLANGE
- 4. +UNIT WEIGHT DOES NOT INCLUDE ACCESSORIES (SEE ACCESSORY DRAWINGS)
- 5. MAKE-UP WATER PRESSURE 20 psi MIN [137 kPa], 50 psi MAX [344 kPa]
- 6. 3/4" [19MM] DIA. MOUNTING HOLES. REFER TO RECOMMENDED STEEL SUPPORT **DRAWING**
- 7. DIMENSIONS LISTED AS FOLLOWS: **ENGLISH FT-IN** [METRIC] [mm]

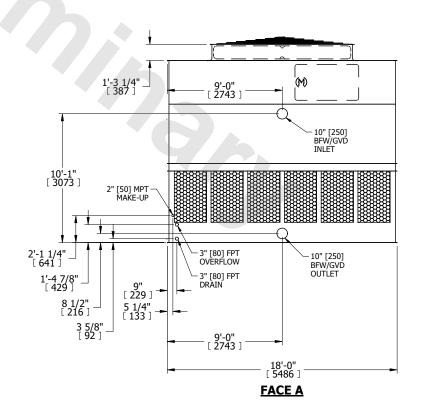
FACE C



FACE D

FACE A





SHIPPING 11440 lbs+ [5190] kg+ WEIGHT

OPERATING WEIGHT

20710 lbs+ [9395] kg+

HEAVIEST SECTION WEIGHT

7540 lbs+ [3425] kg+

NO. OF SHIPPING SECTIONS

DRAWN BY: KDS