UNIT	CONDENSER	
MODEL #	eco-ATC-989A	SCALE NTS

EVAPCO, INC. evapeo

DWG. # CW4C073612-DRA-ST REV. SERIAL # DATE 5/16/2024

DRAWN BY:

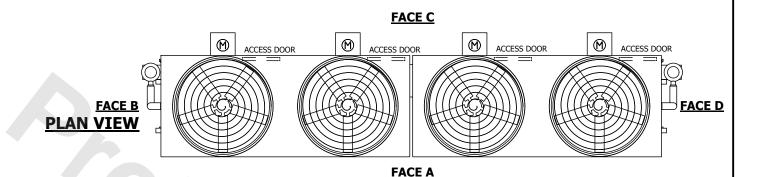
TAM

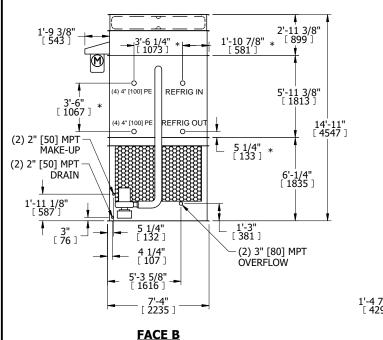
NOTES:

SHIPPING

WEIGHT

- 1. (M)- FAN MOTOR LOCATION
- 2. HEAVIEST SECTION IS FAN/CASING SECTION
- 3. MPT DENOTES MALE PIPE THREAD
 FPT DENOTES FEMALE PIPE THREAD
 BFW DENOTES BEVELED FOR WELDING
 GVD DENOTES GROOVED
 FLG DENOTES FLANGE
 PE DENOTES PLAIN END
- 4. +UNIT WEIGHT DOES NOT INCLUDE ACCESSORIES (SEE ACCESSORY DRAWINGS)
- 5. MAKE-UP WATER PRESSURE 20 psi MIN [137 kPa], 50 psi MAX [344 kPa]
- 6. *-APPROXIMATE DIMENSIONS DO NOT USE FOR PRE-FABRICATION OF CONNECTING PIPING
- 7. 3/4" [19mm] DIA. MOUNTING HOLES. REFER TO RECOMMENDED STEEL SUPPORT DRAWING.
- 8. DIMENSIONS LISTED AS FOLLOWS: ENGLISH FT-IN METRIC [mm]



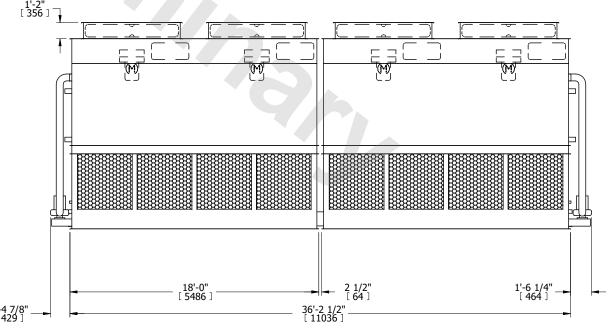


64860 lbs+ [29425] kg+

OPERATING

WEIGHT

69610 lbs+ [31575] kg+



FACE A

26630 lbs+ [12080] kg+

HEAVIEST SECTION

WEIGHT

NO. OF SHIPPING SECTIONS