UNIT	COOLING TOWER	
MODEL #	AT 112-3L12	SCALE NTS

EVAPCO, INC. Evapeo

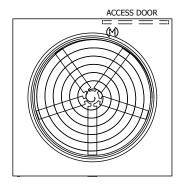
WG. #	T3121236-DRD-ST	REV.
ERIAL #		DATE 4/30/2024

NOTES:

- 1. (M)- FAN MOTOR LOCATION
- 2. HEAVIEST SECTION IS UPPER SECTION
- 3. MPT DENOTES MALE PIPE THREAD FPT DENOTES FEMALE PIPE THREAD BFW DENOTES BEVELED FOR WELDING GVD DENOTES GROOVED FLG DENOTES FLANGE
- 4. +UNIT WEIGHT DOES NOT INCLUDE ACCESSORIES (SEE ACCESSORY DRAWINGS)
- 5. MAKE-UP WATER PRESSURE 20 psi MIN [137 kPa], 50 psi MAX [344 kPa]
- 6. 3/4" [19MM] DIA. MOUNTING HOLES.
 REFER TO RECOMMENDED STEEL SUPPORT DRAWING
- 7. DIMENSIONS LISTED AS FOLLOWS: ENGLISH FT-IN [METRIC] [mm]

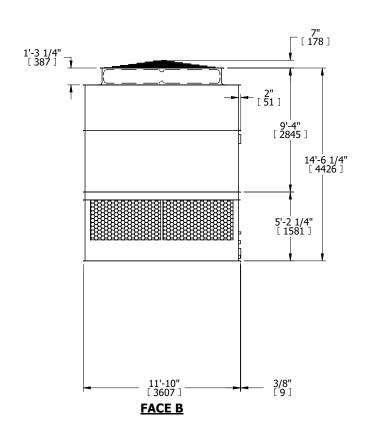
FACE C

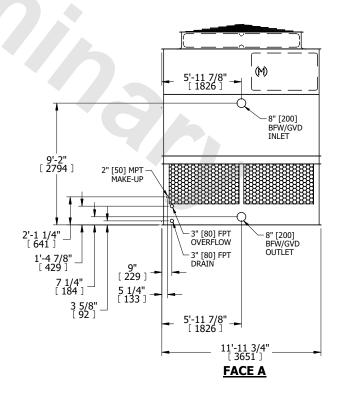
FACE B
PLAN VIEW



FACE D

FACE A





SHIPPING WEIGHT 8040 lbs+ [3650] kg+ OPERATING WEIGHT 14250 lbs+ [6465] kg+ HEAVIEST SECTION WEIGHT 5640 lbs+ [2560] kg+ NO. OF SHIPPING SECTIONS 2 DRAWN BY: KDS