| UNIT | CONDENSER | |
|---------|--------------|-----------|
| MODEL # | eco-ATC-999A | SCALE NTS |

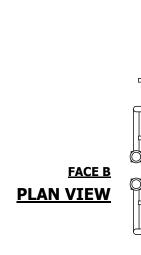
EVAPCO, INC. EVAPCO

DWG. # WB3241406-DRC-ST REV. SERIAL # DATE 5/12/2024

(2) ACCESS DOOR

NOTES:

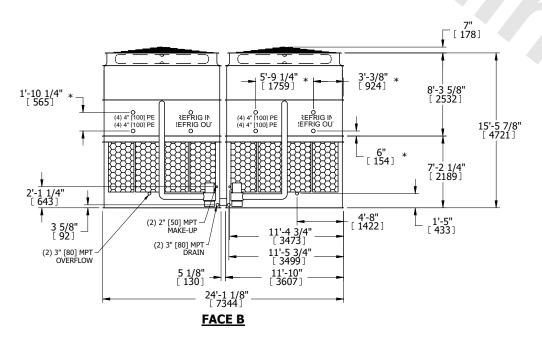
- 1. (M)- FAN MOTOR LOCATION
- 2. HÉAVIEST SECTION IS UPPER SECTION
- 3. MPT DENOTES MALE PIPE THREAD
 FPT DENOTES FEMALE PIPE THREAD
 BFW DENOTES BEVELED FOR WELDING
 GVD DENOTES GROOVED
 FLG DENOTES FLANGE
 PE DENOTES PLAIN END
- 4. +UNIT WEIGHT DOES NOT INCLUDE ACCESSORIES (SEE ACCESSORY DRAWINGS)
- 5. MAKE-UP WATER PRESSURE 20 psi MIN [137 kPa], 50 psi MAX [344 kPa]
- 6. *-APPROXIMATE DIMENSIONS DO NOT USE FOR PRE-FABRICATION OF CONNECTING PIPING
- 7. 3/4" [19mm] DIA. MOUNTING HOLES. REFER TO RECOMMENDED STEEL SUPPORT DRAWING.
- 8. DIMENSIONS LISTED AS FOLLOWS: ENGLISH FT-IN METRIC [mm]

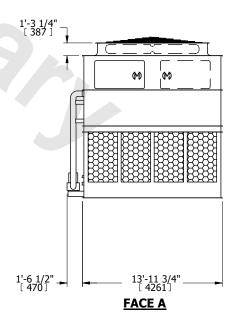


FACE D

FACE A

FACE C





SHIPPING WEIGHT

38640 lbs+ [17530] kg+

OPERATING WEIGHT

54220 lbs+ [24595] kg+

HEAVIEST SECTION WEIGHT

16260 lbs+ [7380] kg+

NO. OF SHIPPING SECTIONS

DRAWN BY: SLR