UNIT	CONDENSER	
MODEL #	ATC-1044F	SCALE NTS

EVAPCO, INC. Evapeo

DWG. # CW4C073614-DRA-ST REV. 
SERIAL # DATE 5/20/2024

DRAWN BY:

TAM

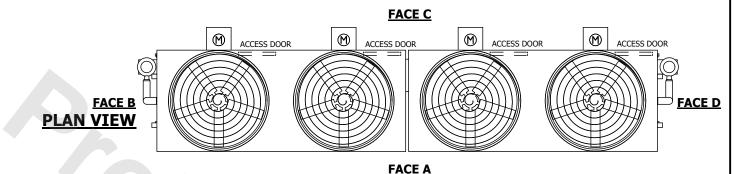
NO. OF SHIPPING SECTIONS

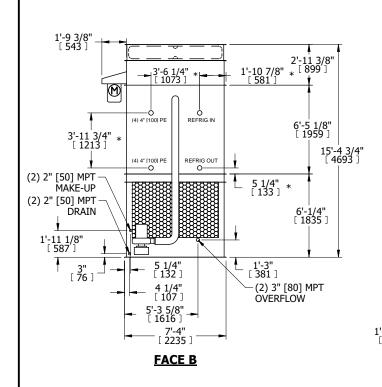
## NOTES

**SHIPPING** 

WEIGHT

- 1. (M)- FAN MOTOR LOCATION
- 2. HEAVIEST SECTION IS FAN/CASING SECTION
- 3. MPT DENOTES MALE PIPE THREAD
  FPT DENOTES FEMALE PIPE THREAD
  BFW DENOTES BEVELED FOR WELDING
  GVD DENOTES GROOVED
  FLG DENOTES FLANGE
  PE DENOTES PLAIN END
- 4. +UNIT WEIGHT DOES NOT INCLUDE ACCESSORIES (SEE ACCESSORY DRAWINGS)
- 5. MAKE-UP WATER PRESSURE 20 psi MIN [137 kPa], 50 psi MAX [344 kPa]
- 6. \*-APPROXIMATE DIMENSIONS DO NOT USE FOR PRE-FABRICATION OF CONNECTING PIPING
- 7. 3/4" [19mm] DIA. MOUNTING HOLES. REFER TO RECOMMENDED STEEL SUPPORT DRAWING.
- 8. DIMENSIONS LISTED AS FOLLOWS: ENGLISH FT-IN METRIC [mm]



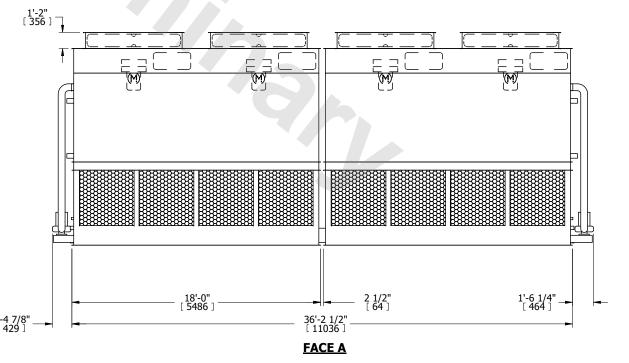


60440 lbs+ [27420] kg+

**OPERATING** 

WEIGHT

65360 lbs+ [29650] kg+



24420 lbs+ [11080] kg+

HEAVIEST SECTION

WEIGHT